



### **Automated Pyrolysis System**

# **GERSTEL PYRO**

The GERSTEL PYRO enables highly flexible and efficient automated pyrolysis of solids and liquids at up to 1000 °C combined with GC/MS determination of thermal decomposition products. If required, thermal desorption and pyrolysis of the same sample can be performed in sequence, enabling the analyst to obtain the cleanest possible pyrogram and the maximum amount of information in the shortest possible time. Some key areas in which the PYRO is used are production quality control; product development; and forensic science.

### Efficient and accurate analysis

When combined with the industry standard GERSTEL MultiPurpose Sampler MPS robotic series, up to 40 samples per tray can be pyrolyzed automatically in one batch. Typically, up to 6 trays can be mounted on the sampler. With just one method and one sequence table the analyst can set up the complete system including thermal desorption, pyrolysis, and GC/ MS analysis. This reduces the risk of error and enables a highly efficient work-flow, while provid- ing sensitive and reliable results. The Pyrolyzer is very easy to operate. The sample is positioned in a sample holder, which is then attached directly to the TDU pyrolysis insert and placed in the MultiPurpose Sampler (MPS) PYRO tray. The sample is subsequently automatically inserted into the TDU Pyrolyzer. Similar to standard thermal desorption operation, pyrolysis break-down products are transferred directly to the GC column or refocused in the GERSTEL Cooled Injection System CIS before being introduced as a narrow band onto the GC column for separation. The GERSTEL PYRO can also be used for manual operation with the TDU as needed.

# Wide range of pyrolysis temperatures

The initial thermal desorption can be performed at temperatures ranging from ambient to 350 °C. Pyrolysis is performed at user defined temperatures from 350 °C to 1000 °C. Standard pulsed pyrolysis or programmed heating at rates ranging from 0.02 °C/s to 100 °C/s, can be selected.









This means that optimal analysis conditions can be chosen for each sample type and conditions can be varied from sample to sample in one automated sequence, for example, during method development.

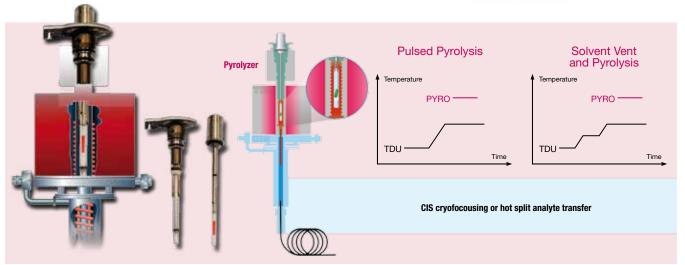
### Split interface and cryo trap

Pyrolysis breakdown products are transferred to the GC/MS system using the GERSTEL Cooled Injection System (CIS) PTV-type inlet. The CIS can be used either simply as a heated split interface or as an intermediate cryofocusing trap in order to focus volatiles and trace analytes. A wide concentration range can be covered by the system while ensuring best possible analyte recovery, excellent GC separation and maximum information content.

# Low sample-to-sample carry-over

The valve-free liner-in-liner concept eliminates sample-to-sample carry-over and the TDU and CIS liners are heated over the entire analyte flow path ensuring best possible recovery and minimized contamination. The platinum filament is connected at four different points ensuring accurate monitoring of the filament resistance and accurate tempera- ture control delivering reliable results at all times. Change over between standard TDU operation and pyrolysis operation is performed in minutes. The complete system including the GC/MS can be used in a highly flexible manner to the greatest possible benefit of the laboratory.





### **Features and Benefits**

#### **Efficient automation**

- Up to 6 trrays with up to 40 samples each analyzed in a single batch using the MPS robotic
- Time and cost savings
- > Higher sample throughput
- → Easy method development using flexible multimethod automated sequence

#### Standard pulsed pyrolysis

- → Generates results that are comparable with existing pyrolysis data
- → Enables the use of pyrolysis GC libraries

# Thermal desorption with solvent venting and pyrolysis of the same sample

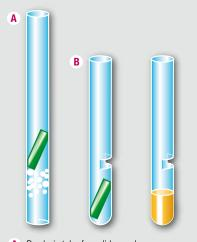
- Thermal desorption analysis and pyrolysis is performed on a single sample resulting in two or more separate GC/MS chromatograms
- Sample is purged and cleaned using thermal desorption prior to the pyrolysis step
- → A clean pyrolysis profile is obtained without interfering contaminants that are unrelated to the polymer structure
- Suitable for polymers in solution, enabling exact and reproducible sample amounts to be introduced
- Suitable for humid samples, saves time by eliminating external drying step
- Clearer and more accurate information is obtained from the sample

#### Selectable cryo trapping

- → Analyte focusing directly in the CIS liner provides improved peak shape
- → Reliable results and more information, especially for volatiles and trace analytes

### Dedicated sample holders available for liquids and solids

- → Flexible use for a wide range of sample types
- → Best possible sample introduction
- Supports relatively large sample amounts; samples can be introduced in solution using a syringe for better accuracy
- → Easy sample introduction and preparation saves time and improves productivity



- A Pyrolysis tube for solid samples
- **B** Pyrolysis vial for liquid and solid samples

#### Split- or splitless operation

- → Accurate analysis results across a wide concentration range
- → Enables solvent vent mode for analyte concentration & sample clean-up prior to pyrolysis
- → Optimal transfer of analytes to the GC column depending on the analysis requirements

## Freely selectable pyrolysis temperature from 350-1000 °C

- Optimal temperature can be chosen for each sample
- Meaningful and accurate results
- → Different samples or sample types can be analyzed at different temperatures in one automated batch, saving time and improving productivity
- → Samples can be analyzed at different temperatures in one automated batch for fast method development and optimization

### Flexible and proven resistance heating using Pt filament

- → User defined pyrolysis temperature from 350-1000 °C
- → User defined pulsed heating or programmed heating rate from 0.02-100 °C/s in steps of 0.01 °C/s
- Easy method optimization, temperatures are set by mouse-click
- → Highly flexible, multiple sample types can be analyzed in one automated sequence without hardware changes

#### Liner in liner system

- → No transfer line is needed between pyrolyzer and GC/MS inlet
- → Simple and reliable system with less active surface and negligible memory effects
- → Less maintenance required, higher uptime
- → Better accuracy and more reliable results



#### Flexible modular system

- → Fast change over between pyrolysis, standard TDU or liquid introduction operation
- → Different samples and sample types can be analyzed using the system
- → Best possible system utilization and return on investment (ROI)
- Enables fast and flexible response to new tasks and challenges, for example, in a trouble-shooting environment
- → As needs change, the system is easily expanded to meet new requirements saving cost

### Small foot-print, mounted on top of GC/MS

- > No additional bench space required, saves cost
- → Logistically an easy addition to existing instruments, no need to rearrange the lab

### GC back flush in combination with pyrolysis

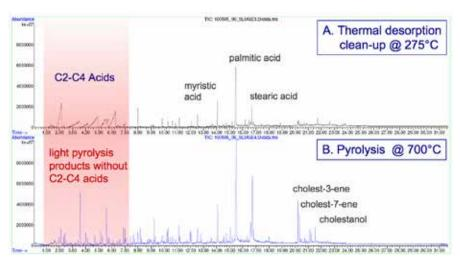
- → Interfering compounds can be kept out of the GC column and MS during pyrolysis
- → Back flush of unwanted high-boilers from GC column shortens GC runs and keeps the GC/MS clean

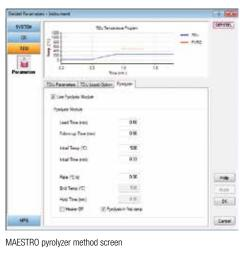
#### No valve in sample flow path

- → No memory effects
- → Improved recovery of high-boiling or active compounds, less discrimination
- → Reliable and accurate results over a wide boiling range

#### **MAESTRO** control

- → Integrated software user interface with one method and one sequence table for the entire analytical system including GC/MS
- > Simple control and operation
- Less risk of error, only one method and one sequence table are required





Thermal desorption prior to pyrolysis eliminates interfering contaminants, in this case C2 - C4 carboxylic acids



### www.gerstel.com

### GERSTEL GLOBAL ANALYTICAL SOLUTIONS

GERSTEL, Inc., USA +1 410 - 247 5885 sales@gerstelus.com

> GERSTEL BRASIL +55 11 5665 8931 gerstel\_brasil@gerstel.com

GERSTEL GmbH & Co. KG, Germany +49 208 - 7 65 03-0

+49 208 - 7 65 03-0 gerstel@gerstel.com

GERSTEL AG, Switzerland +41 41 - 9 21 97 23 swiss@ch.gerstel.com GERSTEL K.K., Japan +81 3 57 31 53 21 info@gerstel.co.jp

GERSTEL LLP, Singapore +65 6779 0933 sea@gerstel.com



